

Mexico's Auto Industry Conference

Industry Analysis - Opportunities for Suppliers

Puebla, MX December 4-5, 2013

MEXICO'S AUTO INDUSTRY CONFERENCE

Heavy Vehicle Industry in Mexico

Puebla, Puebla. December 4, 2013



Índice

- Who we are?
- Industry Statistics
- Production and Exports
- World Ranking
- Market Share of Production in North America
- Tendencies
- Pulse of Heavy Vehicles Industry



Who we are?

In 1992 emerges the National Association of Bus, Trucks and Tractor Manufacturers, as the representative organization of manufacturers of heavy duty vehicles and diesel engines in Mexico. Today we have 14 members.

8 States of Mexico have heavy duty vehicle manufacturing plants: Baja California, Coahuila, Mexico State, Guanajuato, Hidalgo, Nuevo Leon, Queretaro and San Luis Potosi.



Who we are?





Industry Statistics

Heavy Duty Vehicle Automotive Industry

- The 7th world producer, 3rd in America.
- The 4th world exporter.
- Manufacturing represents 5.2% of GDP.
- 143,900 employment, 22,000 direct and 122,000 indirect.
- 174,000 units is the installed capacity currently in Mexico.



Industry Statistics

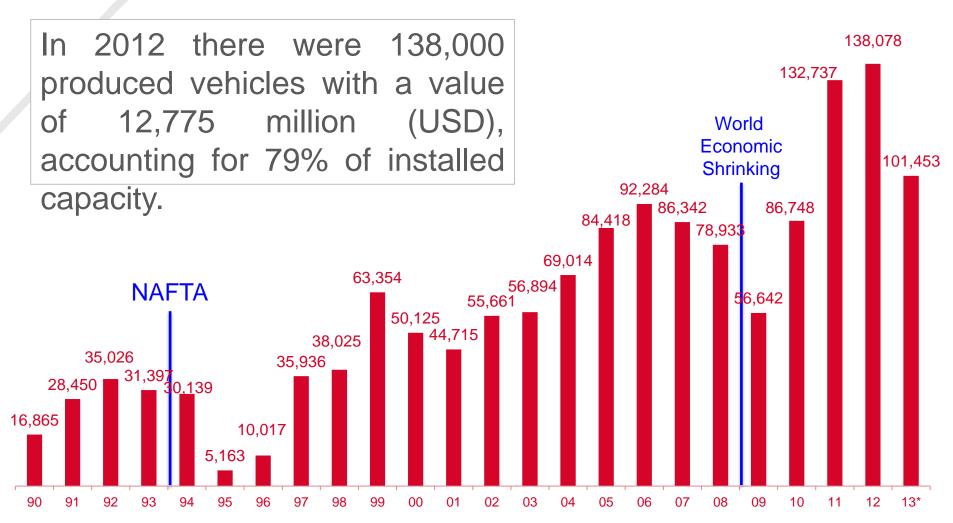
Motor Carrier Industry

- 4.9% of GDP in Mexico.
- 78% of the GDP of the Transport Sector.
- 2 million jobs.
- 453,000 thousand federal registered vehicles (with engine), which 84% is freight service.
- 82% of land cargo is mobilized on trucks (55.8% of total).
- 97% of passengers travel on buses.



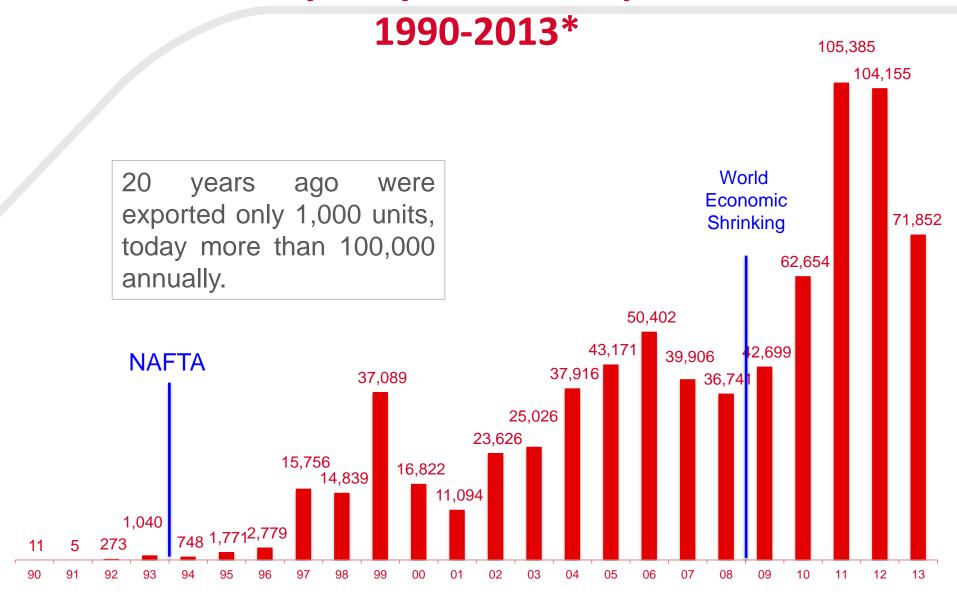
Heavy Duty Vehicles Produced

1990-2013*





Heavy Duty Vehicles Exported





World Ranking of Heavy Duty Vehicle Manufacturing

	2003	<u>2004</u>	<u>2005</u>	<u>2006</u>	<u>2007</u>	<u>2008</u>	<u>2009</u>	<u>2010</u>	<u>2011</u>	<u>2012</u>
1	China	Japan	Japan	China						
2	Japan	China	China	Japan						
3	USA	USA	USA	USA	India	Germany	India	India	India	India
4	Germany	India	India	India	USA	USA	USA	Brazil	USA	US A
5	India	Germany	Germany	Germany	Germany	India	Brazil	USA	Brazil	Germany
6	Brazil -	Brazil	Brazil	Brazil	Brazil	Brazil	Germany	Germany	Germany	Indonesia
7	Spain	Spain	Spain	Mexico	Rusia	Rusia	Mexico	Indonesia	Mexico	Mex ico
8	Indonesia	Mexico	Rusia	Rusia	Spain	Mexico	Indonesia	Mexico	Indonesia	Brazil
9	Mexico	Holland	Canada	Spain	Mexico	Indonesia	Rusia	Rusia	Rusia	Rusia
10	Holland	Rusia	Nolland	Canada	Holland	Spain	S. Corea	Holland	Spain	Spain

Fuente: OICA, Heavy Trucks 2003-2012



Market Share of Production in North America

North America	2003	2012	Difference
USA	75.6 %	60.3 %	- 15.3
Mexico	16.0 %	37.4 %	+ 21.4
Canada	8.4 %	2.3 %	- 6.1

Fuente: OICA, Heavy Trucks 2003-2012



Tendencies

The vision we have for the next 20 years is to reach 300,000 units:

- USA (270,000 Units)
- Brasil (132,000 Units)

Free Trade Agreements:

- Pacific Alliance
- Trans-Pacific Strategic Economic Partnership (TPP)
- Mexican Domestic Market



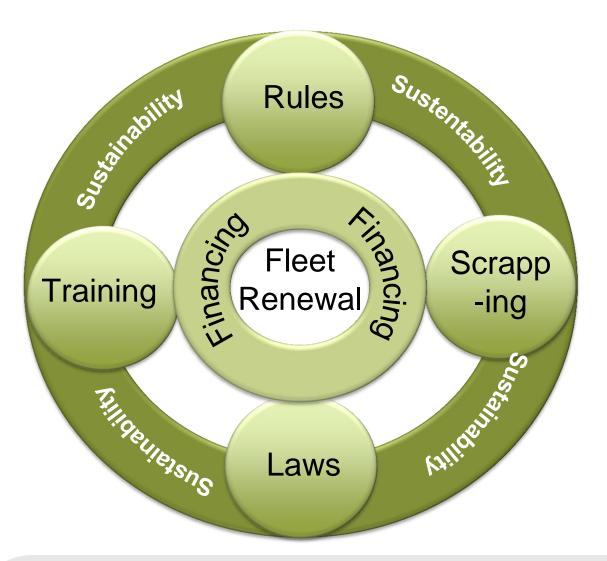
Pulse of Heavy Vehicles Industry

- **-14.7%** Wholesales of Oct '12 vs '13
- -4.4% Accumulated Wholesales from Jan to Oct '12 vs '13
- -11.5% Accumulated Exportation from Jan to Sep '12 vs '13
- -6.1% Accumulated Production from Jan to Sep '12 vs '13
- +86.2% Imported Used from USA from Jan to Oct '12 vs '13



Sustainable Strategic Plan

= Internal Market Growth





Thank You!

Miguel H. Elizalde Lizarraga elizalde@anpact.com.mx



@miguelhelizalde

www.anpact.com.mx



@AnpactAC



Anpact A.C.





Mexico's Auto Industry Conference

Industry Analysis - Opportunities for Suppliers

Puebla, MX December 4-5, 2013