

### Mexico's Aerospace Industry Conference and B2B

Industry Analysis - Near Shore Manufacturing

Las Vegas, Nevada June 5-6, 2014



# Mexico's Aerospace

**Industry Conference and B2B** 

**INDUSTRY ANALYSIS - NEAR SHORE MANUFACTURING** 

JUNE 5-6, 2014 BELLAGIO

# Overview of Mexico's Aerospace Industry

FEMI



Luis G. Lizcano / Managing Director FEMIA

## **Mexican Federation of Aerospace Industry (FEMIA)**



www.femia.com.mx

- Mexican Association of Aerospace Companies
- > Private, non-profit organization.
- > Established in 2007.
- More than 70 member companies.
- Member presence in 11 states of Mexico.
- > Capital origin: Approx. 35% from Mexico, 65% Foreign.
- FEMIA is the Private counterpart of the Mexican Federal Government.

## **AREAS OF INTERVENTION (Commissions)**



- > Competitiveness
- > Human talent development
- > Promotion

> Legal framework

### **OUR MEMBERS**







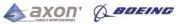
















































































































































# **Aerospace Industry in Mexico**







New Industry in Mexico with an outstanding growth 2004 – 2013 (+18% avg annual)

300 Industrial Facilities

- 79% MFG
- 11% MRO
- 10% D&I

Jobs: +43,000 in 18 of the 32 states in Mexico

Exports: \$5,463 (2013)

 Moved from 10th to 6th place as exporting country to the USA Aerospace Industry in less than 10 years.

Expectation for 2015:

- 52,000 jobs
- 320+ industrial facilities
- Exports exceeding 7,500 million USD
- 30% mexican value added

Competitive manufacturing platform in less than 10 years

Mexico's global ranking in the Industry is 14th



# Global Country Ranking – Aerospace Industry

Revenue 2009

(Billion USD)

Revenue

(Billon USD)

\$204.00

\$50.40

\$32.70

\$32.10

\$22.30

\$14.10

\$12.00

\$10.00 \$9.90

\$7.60

\$6.10

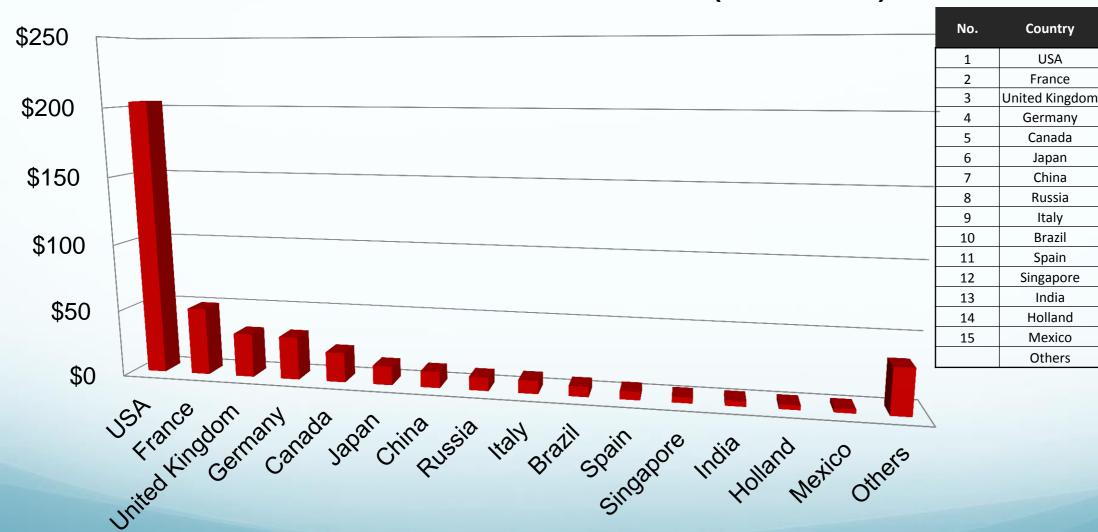
\$4.30

\$4.00

\$3.40

\$3.00


\$34.20





## **Employees – Global Aerospace Industry**

#### Approx. 2 million jobs



#### **Elevated Skills and Wages**

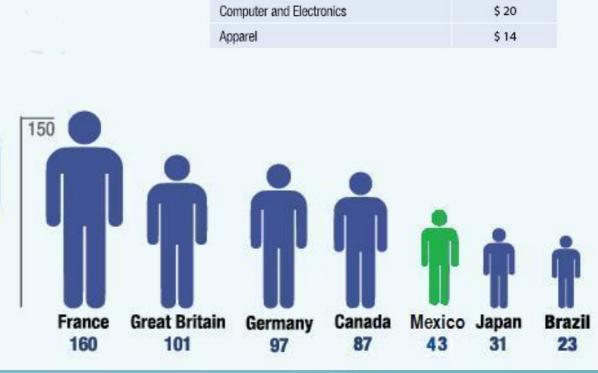
Global median hourly wages, sector to sector comparison, select countries (2007 \$US)

Labour represents the second largest expense after purchased inputs in terms of industry cost structure.

China

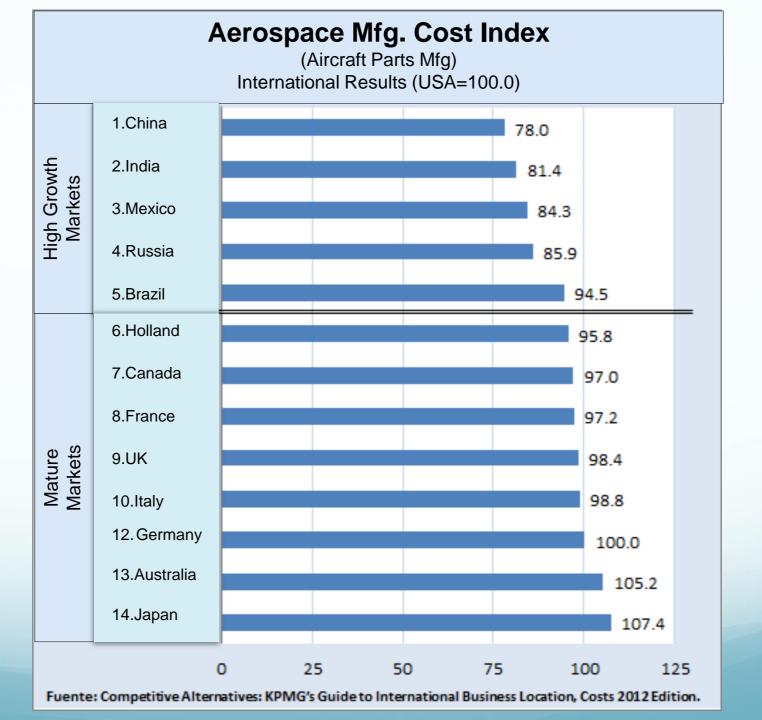
350

Manufacturing Sector	\$ US
Petroleum and Coal Products	\$ 46
Aerospace	\$ 45
Chemicals	\$ 36
Automotive	\$ 30
Paper	\$ 30
Manufacturing (overall)	\$ 28
Furniture and Related Products	\$ 22
Computer and Electronics	\$ 20
Apparel	\$14



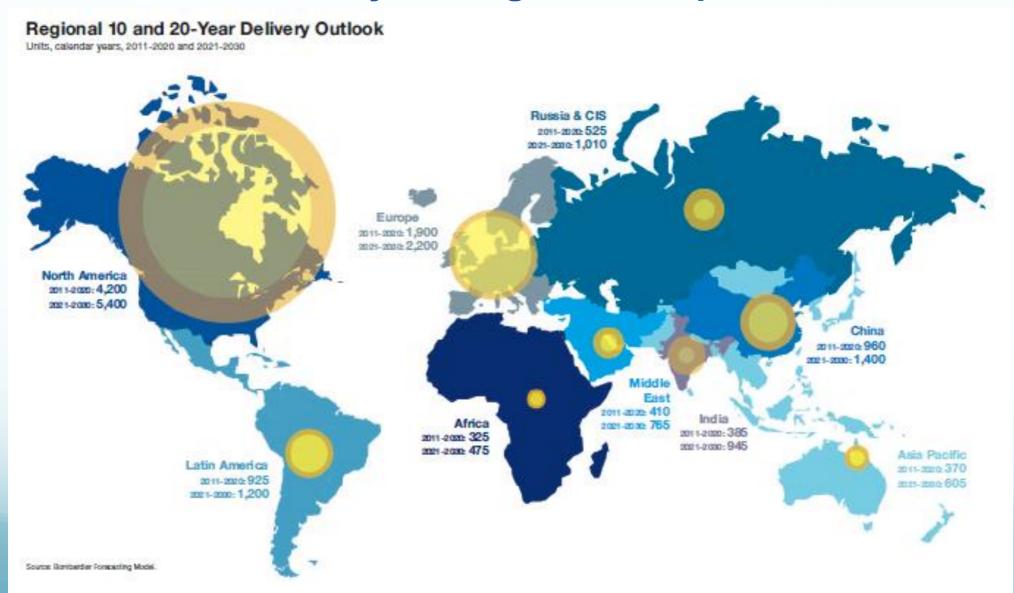


# **Cost Competitiveness**





# **Mexico's Proximity to Largest Aerospace Markets**





# Foreign Direct Investment in Mexico's Aerospace Industry

Estimated FDI in Mexico's Aerospace Industry is around \$33,000 Million USD FDI Origin: 75% from North America. 25% from Europe One of the most important receptors of FDI in the Global Aerospace Industry in the last 5 years

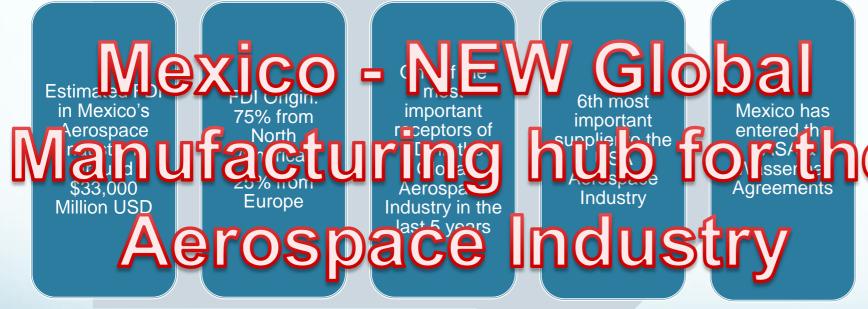
6th most important supplier to the USA Aerospace Industry

Mexico has entered BASA & Wassenaar Agreements





# Foreign Direct Investment in Mexico's Aerospace Industry







# Major companies in Mexico

- Aernnova (Spain)
- Airbus Group (Europe)
- Bombardier Aerospace (Canada)
- Daher Aerospace (France)
- Eaton Aerospace (UK)
- Fokker (Holland)
- General Electric (USA)
- GKN (UK)
- Gulfstream Aerospace (USA)

Honeywell Aerospace (USA)

- ITP Group (Spain)
- MD Helicopters (USA)
- Safran Group (France)
- Sargent Aerospace (USA)
- Textron Cessna, Bell Helicopter, Beechcraft (USA)
- United Technologies Aerospace Systems (USA)
- Zodiac Aerospace (France)



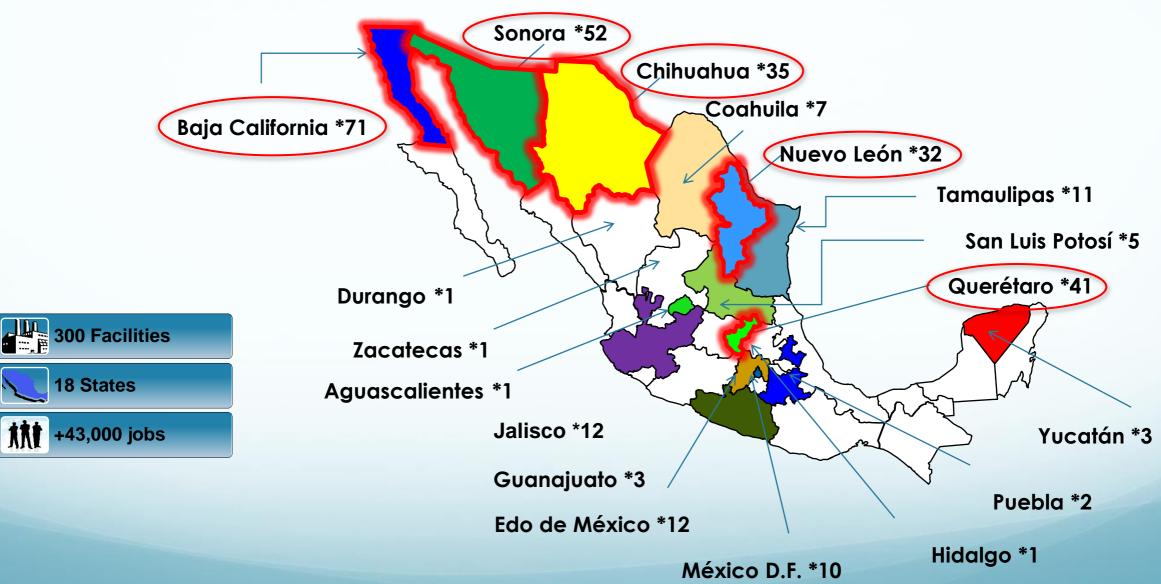
# Products & Services in Mexico

- Propulsion system components
- Aerostructures & sheet metal
- Landing system components
- Precision machined parts
- Plastic injection molding parts
- Heat and surface treatment

- Electrical & Electronics
- Composite material parts
- Design & engineering services
- MRO services
- Aircraft interiors



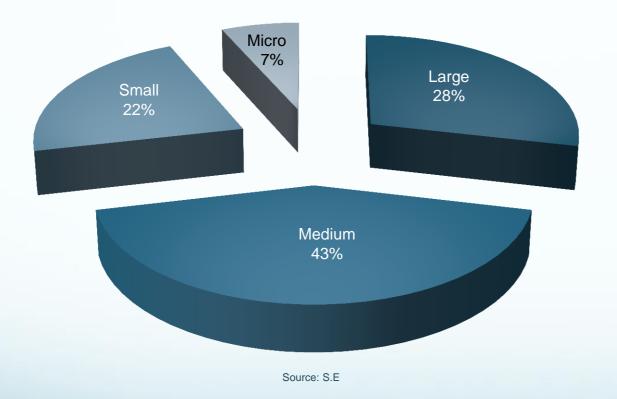
# **Geographic Location**





# **Size of Operations**


#### Facilities by number of employees



Size	No. de Employees	
Micro	1 - 10	
Small	11 - 50	
Medium	51 - 250	
Large	More than 250	




# **Supply Chain Structure**






# **Current Mexico's Supply Chain Structure**The Oversized Head Pyramid

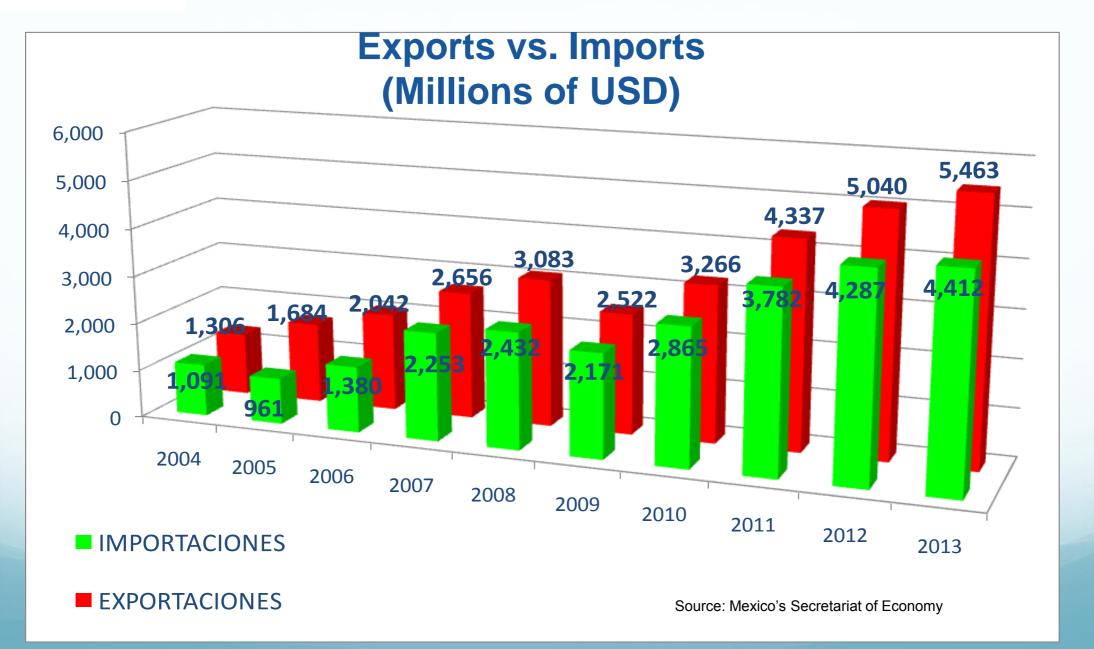




# Current Mexico's Supply Chain Structure The Oversized Head Pyramid



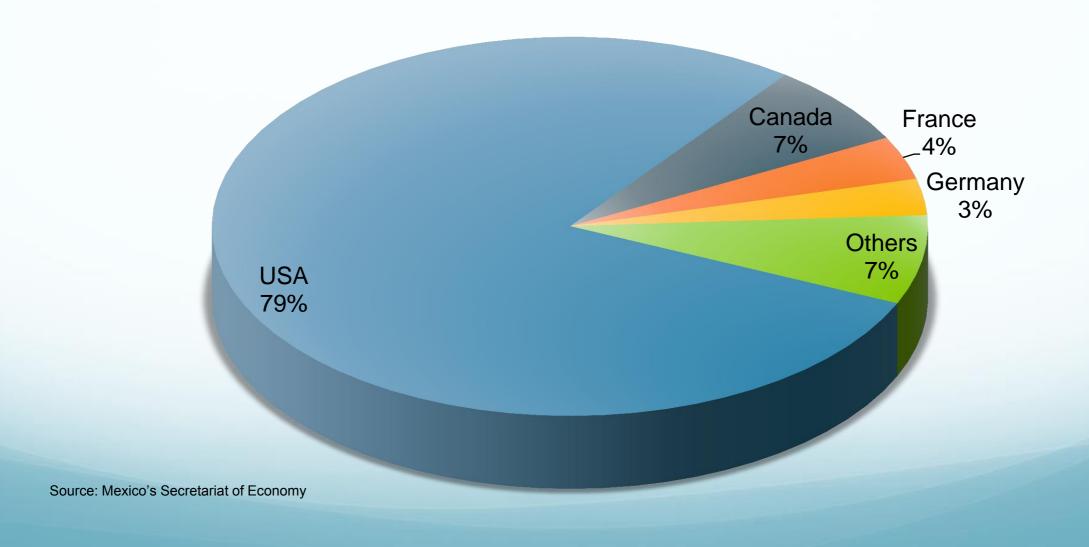






## **Mexico's Exports Destinations**

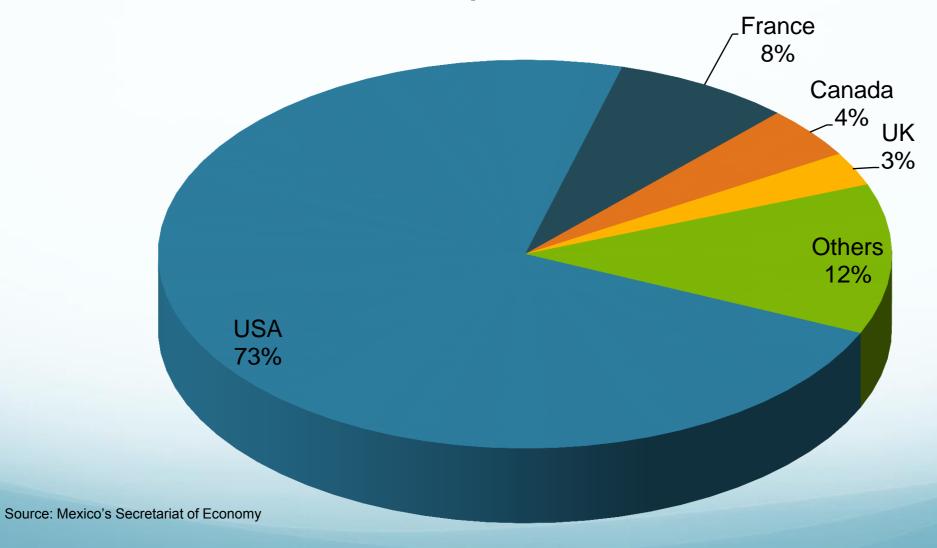
### % of Exports from Mexico





## **Mexico's Imports Origin**

% of Imports to Mexico





# Trade Balance of Mexico's Aerospace Industry (Millions of USD)

Year	Imports	Exports	Balance
2004	1,091	1,306	215
2005	961	1,684	723
2006	1,380	2,042	662
2007	2,253	2,656	403
2008	2,432	3,083	651
2009	2,171	2,522	351
2010	2,865	3,266	401
2011	3,782	4,337	555
2012	4,287	5,040	753
2013	4,412	5,463	1,051

Avg Annual: Avg Annual: 18.3% 36.9%



# Future of the Aerospace Industry in Mexico GOALS 2020:

- 1. Mexico ranked 10<sup>th</sup> among the Aerospace countries in the world.
- 2. Exports of 12,000 million USD.
- 3. 110,000 jobs.
- 4. 50% Mexican value added in Manufacturing.



# Thank You!!!

Luis G. Lizcano FEMIA / Managing Director

+52 (55) 9000-7379

Iglizcano@femia.com.mx



### Mexico's Aerospace Industry Conference and B2B

Industry Analysis - Near Shore Manufacturing

Las Vegas, Nevada June 5-6, 2014